

Process Instruments

Endurance®

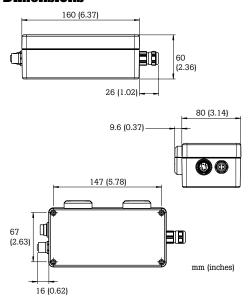
Fiber-Optic Datasheet

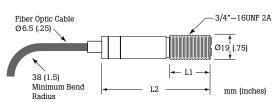


Highlights

- Rugged non-contact fiber-optic pyrometer measurement systems
- 4 year warranty
- Wide temperature range:
 250 to 3200 °C (482 to 5792 °F)
- Multiple fixed focus lens options for different mounting distances
- Sighting options: Laser aiming
- Superior optical resolution to 100:1
- LAN/Ethernet interface with PoE for communication with the sensor (ASCII and Webserver)
- · Profinet interface option
- Programmable relay output
- · Fail safe alarm
- Isolated analog input/output
- Rugged electronics box housing, IP65 (NEMA-4) rated
- Endurance software for remote configuration, remote monitoring and field calibration
- Single color and two colors models

Dimensions





Model	L1	L2
EF1ML, EF1MM, EF1MH, EF2ML, EF2MH	25 mm (1 ")	62mm (2.46")
EF1RL, EF2RL, EF2RH	28 mm (1.1 ")	69 mm (2.7 ")
EF1RM, EF1RH	36 mm (1.4")	79 mm (3.1 ")

Electrical Specifications

Inputs

Contact input (peak/valley reset, laser), Analog input 0/4-20mA (emissivity, e-slope, background

temperature)

Outputs Ethernet, Profinet, 0/4-20 mA,

max. load: 500 Ω^* , RS485 2/4 wire half duplex, networkable relay,

48 V, 300 mA

Power Supply 20 to 48 VDC, 500 mA Power

over Ethernet (PoE)

General Specifications

Environmental IP65 (IEC529) / NEMA-4 **Rating**

Ambient Temperature

Electronics housing 0 to 60 °C (32 to 140 °F) with water cooling 0 to 150 °C (32 to 302 °F) 2 liter (0.5 gal) per minute 16 °C (62 °F)

Fiber cable/ O to 200 °C (32 to 392 °F); Optical head standard temperature ratin

standard temperature rating 0 to 315°C (32 to 600°F); high temperature option

Cable Protection Rated up to 200 °C (392 °F);

stainless steel armor; PTFE coating, rubber "boot", and IP65 (IEC529) NEMA-4 (not available on high temperature cable); provision

for conduit to protect fiber cable

Air purge 0.5 to 1.5l/sec (1-3 CFM)

Storage Temperature

Electronics housing -20 to 70 °C (-4 to 158 °F)

Relative Humidity 10 to 95%, non-condensing

Shock

Electronics housing IEC 68-2-27

Vibration


Electronics housing IEC 68-2-6

Weiaht

Electronics housing 0.71 kg (25 oz) Optical head 0.10 kg (3 oz)

* Note: RS485 4 wire only available when "Inside connector option" electronics box is used

User Interface



Measurement Specifications

100:1

1 mm (0.04") @ 100 mm (3.9")

Temperature	EF1RL 500 to 1100 °C (932 to 2012 °F)	EF2RL 275 to 1000 °C (527 to 1832 °F)	EF1ML 475 to 900 °C (887 to 1652 °F)	EF2ML 250 to 800 °C (482 to 1472 °F)		
Range and Optical Resolution (see table below for minimum spot sizes)	20:1 EF 1 RM 700 to 1500 °C (1292 to 2732 °F) 40:1 EF 1 RH	20:1 EF2RH	20:1 EF1MM 800 to 1900 °C (1472 to 3452 °F) 100:1 EF1MH	20:1 EF2MH		
	1000 to 3200 °C (1832 to 5792 °F) 65:1	350 to 1300 °C (662 to 2372 °F) 40:1	1200 to 3000 °C (2192 to 5432 °F) 100:1	400 to 1700 °C (752 to 3092 °F) 40:1		
Spectral Response	EF1R 1.0 μm nominal one/two color	EF2R 1.6 μm nominal one/two color	EF1M 1.0 μm nominal single color	EF2M 1.6 μm nominal single color		
Sighting		Laser Optional				
Accuracy	±(0.3% T	EF1R / EF2REF1M / EF2M \pm (0.3% $T_{meas.}$ +2°C) \pm (0.3% $T_{meas.}$ +2°C)with no attenuation				
Repeatability		±1°C				
Temperature Resolution	±0.1°C					
Response Time	10 ms (95%)	20 ms (95%)	10 ms (95%)	10 ms (95%)		
Emissivity	0.100 to 1.150					
E-Slope or Emissivity	EF1R 0.850 to 1.150	EF2R 0.850 to 1.150	EF1M 0.100 to 1.150	EF2M 0.100 to 1.150		
Signal Processing	Peak Hold, Decay Rate, Averaging					
Lens Options (All lenses fixed focus	F0 F1		F2			
20:1	5 mm (0.19") @ 100 mm (3.9")					
40:1	2.5 mm (0.09") @ 100 mm (3.9") 7.5 mm (0.29") @ 300 mm (11.8") 125 mm (4.9") @ 5000 mm (196")					
65:1 1.5 mm (0.05 ") @ 100 mm (3.9 ") 4.5 mm (0.17 ") @ 300 mm (11.8 ") 77 mm (3.03 ") @ 5000 mm (196 ")						

3 mm (0.11") @ 300 mm (11.8")

50 mm (1.9") @ 5000 mm (196")

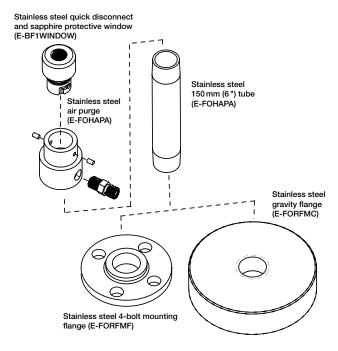


Accessories

Additional accessories are available as shown below (refer to the Endurance Accessory datasheet).

- · Adjustable bracket (E-FOMB)
- Air purge collar and stainless steel sighting tube, 150mm (6in.) long, 25mm (1in.) diameter. (E-FOHAPA)
- · Rooftop Mounting/Purging available with flange or gravity-held base (E-FORFMC) and quick-release fitting for optical head, sapphire window, stainless steel pipecap or flanged mounting base. (E-FORFMF)
- Aiming-light (battery powered) for fiber-optic front end (ships standard with all units). This is best suited for "L" range models. Includes adapter to fiber cable (E-FAFAL)
- · Rugged fiber-optic roof mount air purge, with quickrelease fitting and sapphire window (E-FORFQP)
- · Rugged fiber-optic roof mount air purge, with quickrelease fitting, sapphire window and 150mm stainless steel sight tube (E-FORFAP)
- · Protective Sapphire window mounted in stainless steel bezel (E-BF1WINDOW)
- High temperature fiber-optic housing with air-knife purge and sapphire protective window, 3 meter air/ protection hose. For extreme environments. Ambient Temperature <= 450 °C (842 °F) (E-FOXH3)
- · High temperature fiber-optic housing with air-knife purge and sapphire protective window, 6M air/protection hose. For extreme environments. Ambient Temperature <= 450 °C (842 °F) (**E-FOXH6**)
- · Electronics box cooling plate for ambient applications up to 150°C (300°F) (E-CP)

- Terminal block (E-TB)
- Switching power supply 24 VDC 1.3 A industrial power supply, DIN rail mount (E-SYSPS)
- Switching power supply in NEMA-4 enclosure 100 / 240 VAC 24 VDC, 1.1 A (E-PS)
- Power over Ethernet (PoE) Injector provides power and acts as a single Ethernet hub (100/240 VAC input) (E-PoE)
- USB/RS485 Converter (E-USB485)



The Fluke Process Instruments Guarantee

The Endurance Series is supported by a 4 year warranty. With a network of trained representatives and agents in over one hundred countries and offices located in the U.S., Germany and China, we provide local service and support you can rely on time after time.

Fluke Process Instruments

Americas

Santa Cruz, CA USA

+1 800 227 8074 (USA and Canada, only)

+1 831 458 3900

solutions@flukeprocessinstruments.com

EMEA

Berlin, Germany

+49 30 4 78 00 80 info@flukeprocessinstruments.de

China

Beijing, China

+8610 6438 4691 info@flukeprocessinstruments.cn

Tokyo, Japan

+81 03 6714 3114 info@flukeprocessinstruments.jp

Asia East and South

India Tel: +91 22 62495028 Singapore Tel: +65 6799 5578 sales.asia@flukeprocessinstruments.com

Worldwide Service

Fluke Process Instruments offers services, including repair and calibration. For more information, contact your local office.

www.flukeprocessinstruments.com

© 2017 Fluke Process Instruments Specifications subject to change without notice. 7/2017 6009689A